ECEN 325

Spring 2024 Lab Policy

Section 517: Monday 8:00 AM - 10:50 AM (Dharma Paladugu)

Section 518: Monday 11:30 AM – 2:20 PM (Dharma Paladugu)

Section 202/513: Friday 8:00 AM - 10:50 AM (Srujan Kumar Kaile)

Section 514: Friday 11:30 AM - 2:20 PM (Dharma Paladugu)

Section 515: Friday 3:00 PM – 5:50 PM (Srujan Kumar Kaile)

Section 516: Friday 6:00 PM - 8:50 PM (Srujan Kumar Kaile)

TA: Dharma Paladugu

Office: WEB 315G

Office Hours: Friday 9:00AM-11:00AM

Email: dharma@tamu.edu

TA: Srujan Kaile

Office: WEB 103

Office Hours: Thursday 10:00AM-12:00PM

Email: srujankaile@tamu.edu

Grading:

Pre-labs (50%):

Prelabs (Calculations & Simulations) must be submitted via Canvas at the start of the lab session. Every student must turn in an individual prelab. Note, the canvas site will have the report due date, which is later. Thus, you should submit your prelab by the lab start time. The TA will then check it in the lab, and then you can update the final submission by adding the complete lab report by the posted due date.

- A title page with your name, UIN, Lab name, TA name, Date of the lab conducted.
- All schematic screenshots must have their **initials** and the **name of the circuit** written on it.

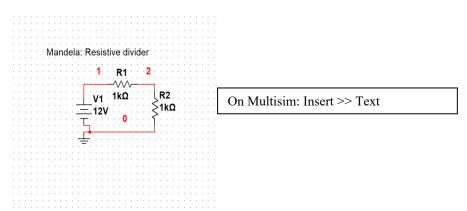


Fig.1. Sample schematic screenshot showing sample initials and name of the circuit

- The calculations page (if scanned) should have your name and UIN written on all of them
- The simulations screenshots **must** include your initials in the title as shown in the Figure.2.:
- The simulations screenshot should also include all the asked information from the prelab:
- Please have the required information written or tabulated under each image. This is to make sure that students are perceiving correct information from the screenshots.
- Not having your name will result in ZERO points for that segment.
- **Important:** Please verify that the calculation and simulation results match, else rework on them. This will make your measurements easier.

Post-lab (50%):

The students are expected to work on calculations, simulations before the lab session.

- Student should form teams of 2 students to do the measurements, with the same team utilized throughout the semester. In the event of an odd number, then there can be 1 group of 1 or 3 students (students' choice). However, every student must turn in individual reports.
- The TAs will check the time stamp on the screenshots of measurements. Do not exclude it while generating
 a screenshot.
- Have your name written on each image with right click on the panel >> insert label >> insert initials and information. Or you may use a note pad to have your information written and placed over the image before screenshot.
- Also, make sure that you write the information asked in the lab manual for each measurement screenshot, under the image itself and include the comparisons with simulations and calculations there itself to avoid making a new comparison table in the end.
- USE APPROPRIATE HEADINGS IN THE REPORT AND TRY TO FOLLOW THE SAME ORDER OF QUESTIONS IN THE REPORT this will make it easy for the TA to grade the reports.
- An example image is shown in Figure.3.

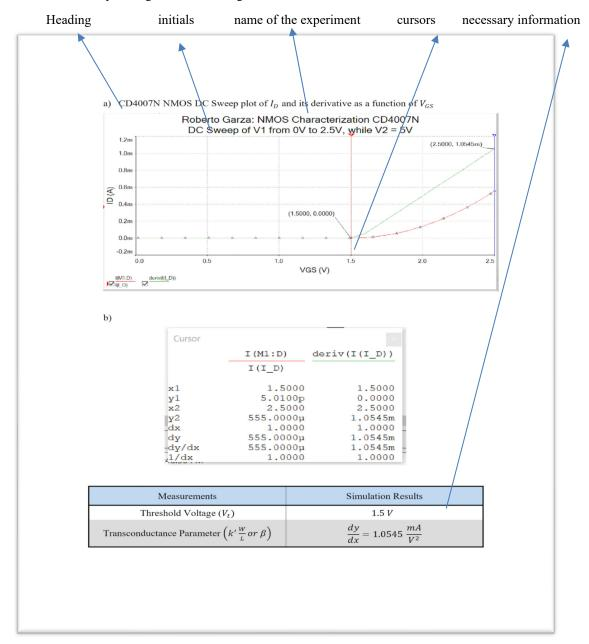
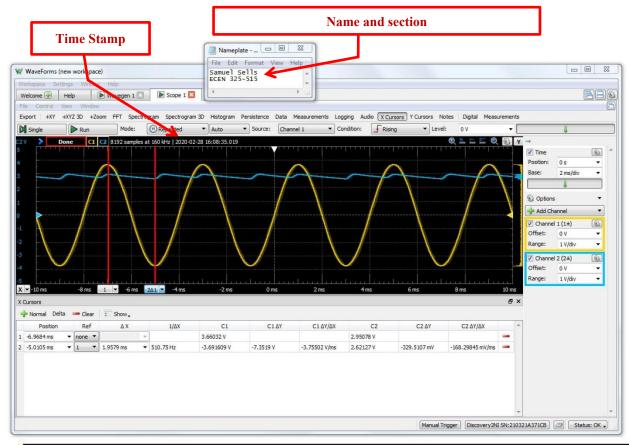


Figure 2. A sample screenshot of simulations showing initials, name of the image, useful information with the cursors, and information collected from the screenshot for the experiment after the image.



M	Results			
Measurements	Simulated	Measured		
Peak Output Voltage	3.702 V	3.586 V		
Maximum Ripple ΔV	0.733 V	0.322 V		

Figure.3. Sample measurement image with initials, useful information with cursors and necessary information documented and compared with simulated and calculated.

Aggie Code of Honor

"An Aggie does not lie, cheat, or steal, or tolerate those who do."

Honor Council Rules and Procedures: http://www.tamu.edu/aggiehonor

ECEN 325 Lab Schedule, Spring 2024

Location: ZACH 330

TA: Dharma Paladugu Office Hours: Friday 9:00AM-11:00AM

	ours: rriday 9:00AM-11:00AM	1	
Lab No.	Lab Time	Report Due	Topic
0	Sec 517 01/22 M 8:00AM-10:50AM		Orientation
	Sec 518 01/22 M 11:30AM-2:20PM	_	
	Sec 514 01/26 F 11:30AM-2:20PM	44.5053.5	
1	Sec 517 01/29 M 8:00AM-10:50AM	11:59PM, 02/09	First Order Circuits
	Sec 518 01/29 M 11:30AM-2:20PM	02/09	
	Sec 514 02/02 F 11:30AM-2:20PM	11.500).6	
2	Sec 517 02/05 M 8:00AM-10:50AM	11:59PM, 02/16	Second Order Circuits
	Sec 518 02/05 M 11:30AM-2:20PM	02/16	
	Sec 514 02/09 F 11:30AM-2:20PM	11.500).6	
3	Sec 517 02/12 M 8:00AM-10:50AM	11:59PM, 02/23	Operational Amplifiers-Part I
	Sec 518 02/12 M 11:30AM-2:20PM	02/23	
	Sec 514 02/16 F 11:30AM-2:20PM		
4	Sec 517 02/19 M 8:00AM-10:50AM	11:59PM,	Operational Amplifiers-Part II
	Sec 518 02/19 M 11:30AM-2:20PM	03/01	
	Sec 514 02/23 F 11:30AM-2:20PM		
5	Sec 517 02/26 M 8:00AM-10:50AM	11:59PM, 03/08	Operational Amplifiers-Part III
	Sec 518 02/26 M 11:30AM-2:20PM		
	Sec 514 03/01 F 11:30AM-2:20PM		
6	Sec 517 03/04 M 8:00AM-10:50AM	11:59PM, 03/22	Diodes
	Sec 518 03/04 M 11:30AM-2:20PM		
	Sec 514 03/08 F 11:30AM-2:20PM		
7	Sec 517 03/18 M 8:00AM-10:50AM	11:59PM, 04/05	Characterization and DC Biasing of the BJT
	Sec 518 03/18 M 11:30AM-2:20PM	04/03	
	Sec 514 03/22 F 11:30AM-2:20PM		
8	Sec 517 04/01 M 8:00AM-10:50AM	11:59PM,	BJT Amplifier Configurations
	Sec 518 04/01 M 11:30AM-2:20PM	04/12	
	Sec 514 04/05 F 11:30AM-2:20PM		
9	Sec 517 04/08 M 8:00AM-10:50AM	11:59PM, 04/19	BJT Amplifier Design
	Sec 518 04/08 M 11:30AM-2:20PM		
	Sec 514 04/12 F 11:30AM-2:20PM		
10	Sec 517 04/15 M 8:00AM-10:50AM	11:59PM,	Characterization of the MOSFET
	Sec 518 04/15 M 11:30AM-2:20PM	04/26	
	Sec 514 04/19 F 11:30AM-2:20PM		
11	Sec 517 04/22 M 8:00AM-10:50AM	11:59PM, 04/30	MOSFET Amplifier Configurations
	Sec 518 04/22 M 11:30AM-2:20PM		
	Sec 514 04/26 F 11:30AM-2:20PM		
		i i	1

ECEN 325 Lab Schedule, Spring 2024

Location: ZACH 330

TA: Srujan Kumar Kaile
Office Hours: Thursday 10:00AM-12:00PM

Lab No.	Lab Time	Report Due	Topic
0	Sec 202/513 01/26 F 8:00AM-10:50AM	-	Orientation
	Sec 515 01/26 F 3:00PM-5:50PM		Officiation
	Sec 516 01/26 F 6:00PM-8:50PM		
1	Sec 202/513 02/02 F 8:00AM-10:50AM	11:59PM, 02/09	First Order Circuits
	Sec 515 02/02 F 3:00PM-5:50PM		
	Sec 516 02/02 F 6:00PM-8:50PM		
2	Sec 202/513 02/09 F 8:00AM-10:50AM	11:59PM, 02/16	Second Order Circuits
	Sec 515 02/09 F 3:00PM-5:50PM		
	Sec 516 02/09 F 6:00PM-8:50PM		
3	Sec 202/513 02/16 F 8:00AM-10:50AM	11:59PM,	Operational Amplifiers-Part I
	Sec 515 02/16 F 3:00PM-5:50PM	02/23	
	Sec 516 02/16 F 6:00PM-8:50PM		
4	Sec 202/513 02/23 F 8:00AM-10:50AM	11:59PM,	Operational Amplifiers-Part II
	Sec 515 02/23 F 3:00PM-5:50PM	03/01	
	Sec 516 02/23 F 6:00PM-8:50PM		
5	Sec 202/513 03/01 F 8:00AM-10:50AM	11:59PM, 03/08	Operational Amplifiers-Part III
	Sec 515 03/01 F 3:00PM-5:50PM		
	Sec 516 03/01 F 6:00PM-8:50PM		
6	Sec 202/513 03/08 F 8:00AM-10:50AM	11:59PM, 03/22	Diodes
	Sec 515 03/08 F 3:00PM-5:50PM		
	Sec 516 03/08 F 6:00PM-8:50PM		
7	Sec 202/513 03/22 F 8:00AM-10:50AM	11:59PM, 04/05	Characterization and DC Biasing of the BJT
	Sec 515 03/22 F 3:00PM-5:50PM		
	Sec 516 03/22 F 6:00PM-8:50PM		
8	Sec 202/513 04/05 F 8:00AM-10:50AM	11:59PM,	BJT Amplifier Configurations
	Sec 515 04/05 F 3:00PM-5:50PM	04/12	
	Sec 516 04/05 F 6:00PM-8:50PM		
9	Sec 202/513 04/12 F 8:00AM-10:50AM	11:59PM, 04/19	BJT Amplifier Design
	Sec 515 04/12 F 3:00PM-5:50PM		
	Sec 516 04/12 F 6:00PM-8:50PM		
10	Sec 202/513 04/19 F 8:00AM-10:50AM	11:59PM, 04/26	Characterization of the MOSFET
	Sec 515 04/19 F 3:00PM-5:50PM		
	Sec 516 04/19 F 6:00PM-8:50PM		
11	Sec 202/513 04/26 F 8:00AM-10:50AM	11:59PM, 04/30	MOSFET Amplifier Configurations
	Sec 515 04/26 F 3:00PM-5:50PM		
	Sec 516 04/26 F 6:00PM-8:50PM		