636-600 Neural Networks

- Instructor: Yoonsuck Choe
 - Contact info: HRBB 322B, 845-5466, choe@tamu.edu
- Web page: http://faculty.cs.tamu.edu/choe

Textbook

- Simon Haykin, Neural Networks: A Comprehensive Foundation, Second edition, Prentice-Hall, Upper Saddle River, NJ, 1999. ISBN 0-13-273350-1.
- Code from the book:

http://www.mathworks.com/books (click on Neural/Fuzzy and find the book title).

• Text and figures, etc. will be quoted from the textbook without repeated acknowledgment. Instructor's perspective will be indicated by "YC" where appropriate.

2

Other Textbooks and Books

1

- J. Hertz, A. Krogh, and R. Palmer, Introduction to the Theory of Neural Computation, Addison-Wesley, 1991.
- C. M. Bishop, Neural Networks for Pattern Recognition, Oxford University Press, 1995.
- M. A. Arbib, The Handbook of Brain Theory and Neural Networks, 2nd edition, MIT Press, 2003.

Course Info

- Grading: Exams: 40% (midterm: 20%, final: 20%); Assignments: 60% (5 written+programming assignments, 12% each); No curving: ≥ 90 = A, ≥ 80 = B, etc.
- Academic integrity: individual work, unless otherwise indicated; proper references should be given in case online/offline resources are used.
- Students with disabilities: see the online syllabus.
- Lecture notes: check course web page for updates. Download, print, and bring to the class.
- Computer accounts: talk to CS helpdesk (HRBB 210).
- Programming: Matlab, or better yet, Octave (http://www.octave.org). C/C++, Java, etc. (they should run on CS Unix or windows)

Relation to Other Courses

Some overlaps:

- Machine learning: neural network component, reinforcement learning
- Pattern analysis: PCA, support-vector machines, radial basis functions(?)
- (Relatively) unique to this course: in depth treatment of single/multilayer networks, neurodynamics, committee machines, information theoretic models, recurrent networks, etc.

Neural Networks in the Brain

- Human brain "computes" in an entirely different way from conventional digital computers.
- The brain is highly complex, nonlinear, and parallel.
- Orgnization of neurons to perform tasks much faster than computers. (Typical time taken in visual recognition tasks is 100–200 ms.)
- Key features of the biological brain: **experience** shapes the wiring through **plasticity**, and hence **learning** becomes the central issue in neural networks.

5

Neural Networks as an Adaptive Machine

A neural network is a massively parallel distributed processor made up of simple processing units, which has a natural propensity for storing experimental knowledge and making it available for use.

Neural networks resemble the brain:

- Knowledge is acquired from the environment through a learning process.
- Inerneuron **connection strengths**, known as synaptic weights, are used to store the acquired knowledge.

Procedure used for learning: **learning algorithm**. Weights, or even the topology can be adjusted.

Benefits of Neural Networks

6

- 1. Nonlinearity: nonlinear components, distributed nonlinearity
- 2. **Input-output mapping**: supervised learning, nonparametric statistical inference (model-free estimation, no prior assumptions),
- 3. **Adaptivity:** either retain or adapt. Can deal with nonstationary environments. Must overcome *stability-plasticity dillema*.
- 4. **Evidential response:** decision plus *confidence* of the decision can be provided.
- Contextual information: Every neuron in the network potentially influences every other neuron, so contextual information is dealt with naturally.

Benefits of Neural Networks (cont'd)

- 6. Fault tolerance: performance degrades gracefully.
- 7. VLSI implementability: network of simple components.
- 8. Uniformity of analysis and design: common components (neurons), sharability of theories and learning algorithms, and seamless integration based on modularity.
- 9. Neurobiological analogy: Neural nets motivated by neurobiology, and neurobiology also turning to neural networks for insights and tools.

Human Brain

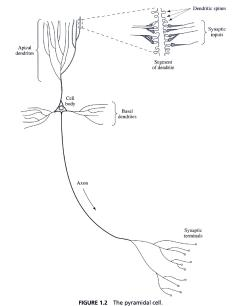
Stimulus \rightarrow Receptors \Leftrightarrow Neural Net \Leftrightarrow Effectors \rightarrow Response Arbib (1987)

- Pioneer: Santiago Ramón y Cajál, a Spanish neuroanatomist who introduced neurons as a fundamental unit of brain function.
- Neurons are slow: $10^{-3}s$ per operation, compared to $10^{-9}s$ of modern CPUs.
- Huge number of neurons and connections: 10^{10} neurons. 6×10^{13} connetions in human brain.
- Highly energy efficient: $10^{-16}J$ in the brain vs. $10^{-6}J$ in modern computers.

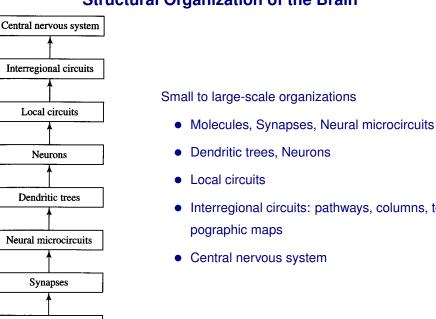
10

The Neuron and the Synapse

9



- Synapse: where two neurons meet.
- Presynaptic neuron: source
- Postsynaptic neuron: target
- Neurotransmitters: molecules that cross the synapse (positive, negative, or modulatory effect on postsynaptic activation)
- Dendrite: branch that receives input
- Axon: branch that sends out output (spike, or action potential traverses the axon and triggers neurotransmitter release at axon terminals).

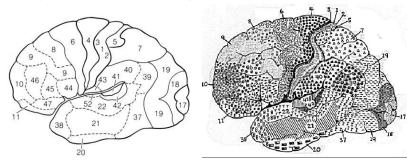


Molecules

Structural Organization of the Brain

- Interregional circuits: pathways, columns, topographic maps
- Central nervous system

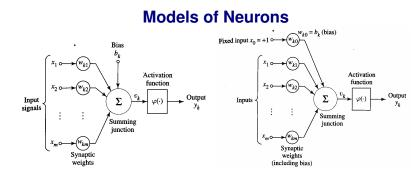
Cytoarchitectural Map of the Cerebral Cortex



Map-like organization:

- Brodmann's cytoarchitectural map of the cerebral cortex.
- Area 17, 18, 19: visual cortices
- Area 41, 42: auditory cortices
- Area 1, 2, 3: somatosensory cortices (bodily sensation)

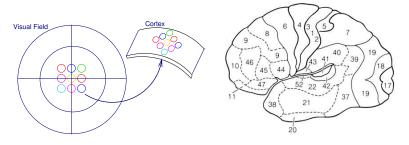
13



Neuron: information processing unit fundamental to neural network operation.

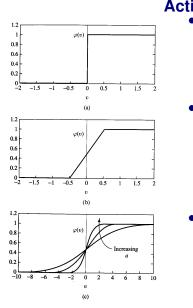
- Synapses with associated weights: j to k denoted w_{kj} .
- Summing junction: $u_k = \sum_{j=1}^m w_{kj} x_j$
- Activation function: $y_k = \phi(u_k + b_k)$
- Bias b_k : $v_k = u_k + b_k$, or $v_k = \sum_{j=0}^m w_{kj} x_j$ (in the right figure) 15

Topographic Maps in the Cortex



- Nearby location in the stimulus space are mapped to nearby neurons in the cortex.
- Thus, it is like a map of the sensory space, thus the term *topographic* organization.
- Many regions of the cortex are organized this way: visual (V1), auditory (A1), and somatosensory (S1) cortices.





Activation Functions

Threshold unit:

$$\phi(v) = \begin{cases} 1 \text{ if } v \ge 0 \\ 0 \text{ if } v < 0 \end{cases}$$

• Piece-wise linear:

$$\phi(v) = \begin{cases} 1 \text{ if } v \ge +\frac{1}{2} \\ v \text{ if } +\frac{1}{2} > v > -\frac{1}{2} \\ 0 \text{ if } v \le -\frac{1}{2} \end{cases}$$

• Sigmoid: logistic function (*a*: slope parameter)

$$\phi(v) = \frac{1}{1 + \exp(-av)}$$

It is differentiable: $\phi'(v) = a\phi(v)(1 - \phi(v)).$

Other Activation Functions

• Signum function:

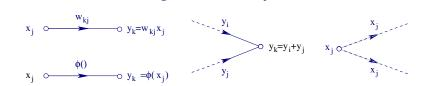
$$\phi(v) = \begin{cases} 1 & \text{if } v > 0 \\ 0 & \text{if } v = 0 \\ -1 & \text{if } v < 0 \end{cases}$$

• Sign function:

$$\phi(v) = \begin{cases} 1 & \text{if } v \ge 0 \\ -1 & \text{if } v < 0 \end{cases}$$

• Hyperbolic tangent function:

$$\phi(v) = \tanh(v)$$



Signal-flow Graphs

17

- Nodes and links
- Links: synaptic links and activation links.
- Incoming edges: summation
- Outgoing edges: replication

Architectureal graph simplifies the above and abstracts out internal neuronal function.

Stochastic Models

- Instead of deterministic activation, stochastic activation can be done.
- x: state of neuron (+1 or -1); P(v): probability of firing.

$$x = \begin{cases} +1 \text{ with probability } P(v) \\ -1 \text{ with probability } 1 - P(v) \end{cases}$$

• Typical choice of P(v):

$$P(v) = \frac{1}{1 + \exp(-v/T)}$$

where T is a pseudotemperature. When $T \rightarrow 0$, the neuron becomes deterministic.

• In computer simulations, use the **rejection method**.

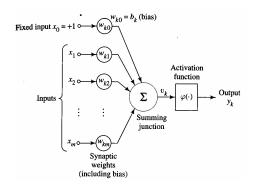
18

Definition of a Neural Network

An information processing system that has been developed as a generalization of mathematical models of human cognition or neurobiology, based on the assumptions that

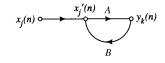
- Information processing occurs at many simple elements called neurons.
- Signals are passed between neurons over connection links.
- Each connection link has an associated weight, which typically multiplies the signal transmitted.
- Each neuron applies an activation function (usually non-linear) to its net input (sum of weighted input signals) to determine its output signal.

Signal-flow Graph Example: Exercise



• Turn the above into a signal-flow graph.

Feedback



Feedback gives dynamics (temporal aspect), and it is found in almost every part of the nervous system in every animal.

$$y_k(n) = A[x'_j(n)](1)$$
$$x'_j(n) = x_j(n) + B[y_k(n)](2)$$

From (1) and (2), we get

$$y_k(n) = \frac{A}{1 - AB} [x_j(n)]$$

where A/(1 - AB) is called the *closed-loop operator* and AB the *open loop operator*. Note that $BA \neq AB$.

22

Feedback (cont'd)

21

$$x_j(n) \xrightarrow{x_j'(n) \quad w} y_k(n)$$

Substituting w for A and unit delay operator z^{-1} for B, we get

$$\frac{A}{1-AB} = \frac{2}{1-wz^{-1}} = w(1-wz^{-1})^{-1}.$$

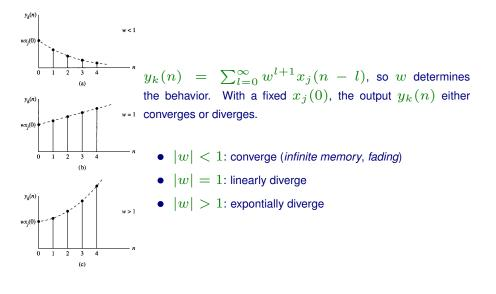
Using binomial expansion $(1-x)^{-r} = \sum_{k=0}^\infty \frac{(r)_k}{k!} x^k$, we get "

$$\frac{A}{1 - AB} = w(1 - wz^{-1})^{-1} = w \sum_{l=0}^{\infty} w^l z^{-l}$$

From this, we get

$$\begin{split} y_k(n) &= w \sum_{l=0}^{\infty} w^l z^{-l} [x_j(n)]. \\ \\ \underbrace{ \text{With } z^{-l} [x_j(n)] = x_j(n-l), y_k(n) = \sum_{l=0}^{\infty} w^{l+1} x_j(n-l). \\ \hline \\ \hline \\ \overset{\text{a} \text{Pochhammer symbol } (r)_k &= r(r+1)...(r+k-1) \end{split} \end{split}$$

Feedback (cont'd)



24

Network Architectures

The connectivity of a neural network is intimately linked with the learning algorithm.

- Single-layer feedforward networks: one input layer, one layer of computing units (output layer), acyclic connections.
- Multilayer feedforward networks: one input layer, one (or more) hidden layers, and ont output layer. With more hidden layers, higher-order statistics can be processed.
- Recurrent networks: feedback loop exists.

Layers can be *fully connected* or *partially connected*.

25

Design of Neural Networks

- Select architecture, and gather input samples and train using a learning algorithm (**learning** phase).
- Test with data not seen before (generalization phase).
- So, it is *data-driven*, unlike conventional programming.

Knowledge Representation

Knowledge refers to stored information or models used by a person or a machine to interpret, predict, and appropriately respond to the outside world.

- What information is actually made explicit.
- How the information is physically encoded for subsequent use.

Knowledge of the world consists of two kinds of information:

- The known world state: what is and what has been known prior information.
- Observations (measurements) of the world, obtained by sensors (they can be noisy). They provide *examples*. Examples can be *labeled* or *unlabeled*.

26

Design of Representations

- Similar inputs from similar classes should produce similar representations, leading to classification into the same category.
- 2. Items to be categorized as separate classes should be given widely different representations in the network.
- 3. If a particular feature is important, a larger number of neurons should be involved in the representation of the item in the network.
- 4. Prior information and invariances should be built into the design of a neural network with a *specialized structure*: biologically plausible, fewer free parameters, faster information transfer, and lower cost in building the network.

Similarity Measures

Similar inputs from similar classes should produce similar representations, leading to classification into the same category.

• Reciprocal of Euclidean distance $1/d(\mathbf{x}_i, \mathbf{x}_j)$:

$$\mathbf{x}_{i} = [x_{i1}, x_{i2}, ..., x_{im}]^{T}$$
$$d(\mathbf{x}_{i}, \mathbf{x}_{j}) = \|\mathbf{x}_{i} - \mathbf{x}_{j}\| = \left[\sum_{k=1}^{m} (x_{ik} - x_{jk})^{2}\right]^{1/2}$$

• Dot product (inner product)

$$(\mathbf{x}_i, \mathbf{x}_j) = \mathbf{x}_i^T \mathbf{x}_j = \sum_{k=1}^m x_{ik} x_{jk} = \|\mathbf{x}_i\| \|\mathbf{x}_j\| \cos \theta_{ij}.$$

The two are related, when $\|\mathbf{x}_i\| = \|\mathbf{x}_j\| = 1$:

$$d^{2}(\mathbf{x}_{i}, \mathbf{x}_{j}) = \sum_{k=1}^{m} (x_{ik} - x_{jk})^{2} = (\mathbf{x}_{i} - \mathbf{x}_{j})^{T} (\mathbf{x}_{i} - \mathbf{x}_{j}) = 2 - 2\mathbf{x}_{i}^{T} \mathbf{x}_{j}.$$
29

Building Prior Information into Neural Network Design

- Restrict network architecture: receptive fields
- Constrain the choice of synaptic weights: weight sharing

Building Invariance into Neural Network Design

- Invariance by structure
- Invariance by training
- Invariant feature space

Similarity Measures (cont'd)

When two vectors \mathbf{x}_i and \mathbf{x}_j are drawn from two distributions:

- Mean vector: $\mu_i = E[\mathbf{x}_i]$
- Mahalanobis diatance:

$$d_{ij}^2 = (\mathbf{x}_i - \mu_i)^T \Sigma^{-1} (\mathbf{x}_j - \mu_j).$$

• Covariance matrix is assumed to be the same:

$$\Sigma = E[(\mathbf{x}_i - \mu_i)(\mathbf{x}_i - \mu_i)^T] = E[(\mathbf{x}_j - \mu_j)(\mathbf{x}_j - \mu_j)^T]$$

30